


Thank you so much for downloading this free resource!

Here are some other popular printables you may be interested in. Click on any of the pictures to learn more.




Farm Animal Printables



Popsicle Stick Busy Bag



Dramatic Play Doctors Office



Alphabet Maze Worksheets



Animal Do A Dot Printables




Easter Do A Dot Printables

Name: _____

CUTTING PRACTICE


Directions: Cut along the path until you reach the object.



Name:

CUTTING PRACTICE

Directions: Cut along the path.



Name:	
Hallic.	

CUTTING PRACTICE

Directions: Cut out each of the lower halves and glue to the white rectangle on the left.

CUTTING PRACTICE

Directions: Cut out each of the numbers and glue them in the correct box.

	1
	2
UUUUU	3
	4
	5